## District 300D2

2

1

0

-1

-2 -3 1

1

0

2015-2016

1

## As of December 2019 Cumulative

2

2019-2020

Year	New Clubs	Dropped Clubs	Gain/ Loss Clubs	New Members	Charter Members	Reinstate Members	Transfer Members	Total Member Added	Total Members Dropped	Gain/ Loss Members
2015-2016	1	0	1	320	41	24	13	398	-317	81
2016-2017	1	-1	0	317	38	22	28	405	-397	8
2017-2018	4	0	4	365	140	10	19	534	-458	76
2018-2019	2	-3	-1	292	67	33	19	411	-613	-202
2019-2020	3	-1	2	285	105	28	9	427	-132	295
Average	2	-1	1	316	78	23	18	435	-383	52
Clubs										
4 3						-				

4

Dropped Clubs Gain/Loss Clubs

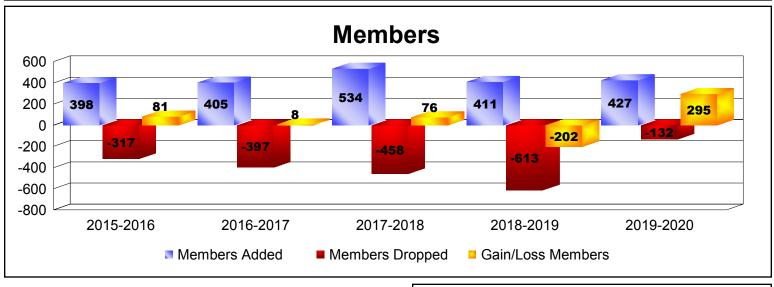
2

4

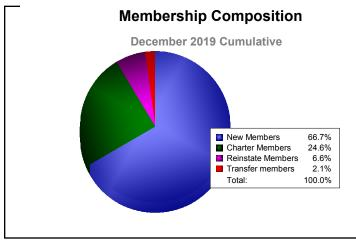
0

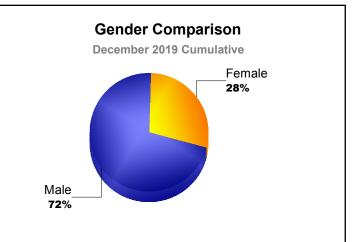
2016-2017

New Clubs



2017-2018





3

-1

-3

2018-2019

MBR0065